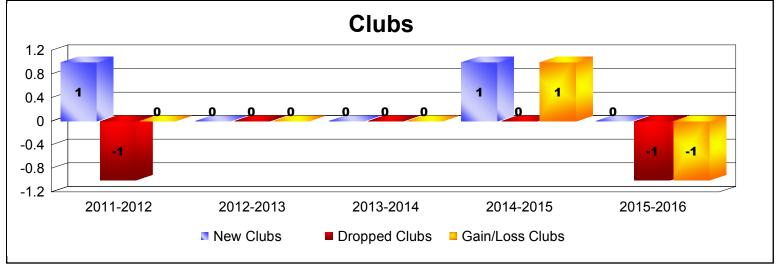
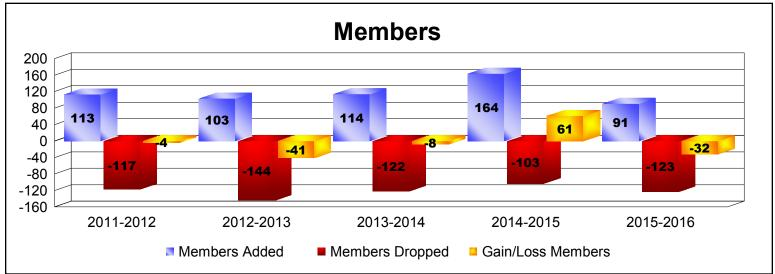
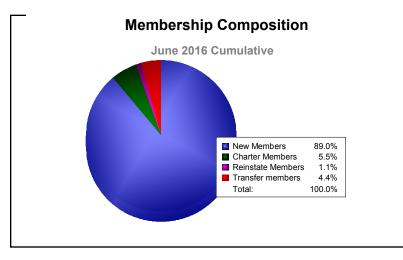
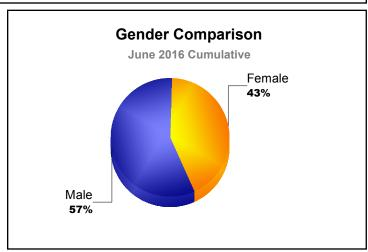
District N 4 As of June 2016 Cumulative

Year	New Clubs	Dropped Clubs	Gain/ Loss Clubs	New Members	Charter Members	Reinstate Members	Transfer Members	Total Member Added	Total Members Dropped	Gain/ Loss Members
2011-2012	1	-1	0	78	26	5	4	113	-117	-4
2012-2013	0	0	0	99	0	2	2	103	-144	-41
2013-2014	0	0	0	92	0	14	8	114	-122	-8
2014-2015	1	0	1	111	33	14	6	164	-103	61
2015-2016	0	-1	-1	81	5	1	4	91	-123	-32
Average	0	0	0	92	13	7	5	117	-122	-5









MBR0065 Page 1 of 1 9/15/2016 10:44:24AM